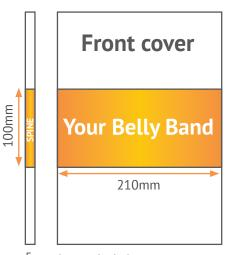


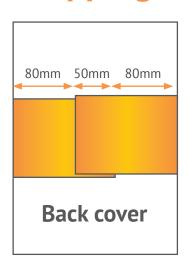
#### For further specification information

Head of design & production: Gareth Davies Email: production@yandellmedia.com Tel: 01908 613323

# **Belly Band Print Guidelines**

# **Overlapping Belly Band**





5mm (assumed spine)

Front

Back

Back

Somm

So

## **Printing**

Please note, unless specifically organised at the time of your booking, it is your responsibility to get the Belly Band printed and supplied to our printers:

# If you are supplying your own printed artwork

Please send us the artwork for approval before sending to your printers, belly band should be trimmed to the size shown and delivered to **Buxton Press Limited** to be attached to the magazine. Please use our inserts label available <a href="here">here</a>.

Buxton Press Limited, Palace Road, Buxton SK17 6AE

## If you wish us to print the belly band for you

Quotes are available on request via our sales team. For the latest prices please call us on **01908 613323**.

#### Artwork check list

- Use size specified (unless otherwise directed)
- No crop marks required
- 3mm bleed
- 300dpi
- CMYK
- · Accepted formats: PDF/Hi-res Jpeg/tiff

# Overlapping Belly Band size


Size: **480x100mm** (allowing for a 5mm spine)

Bleed: 3mm

Artwork will be displayed on the front of the magazine, with your design continuing round the back, please use the size guide to centralise any text or imagery on your design. There will be an overlapping area of 100mm. Please leave a 10-15mm text free margin on the trim and folds. You can also use the reverse of the belly band for advertising if you wish.

Overlap area: 100mm (50mm each edge). Total length of Belly band = 480mm

Belly Bands must <u>not be</u> supplied pre-glued or with any form of adhesive strip. Spot glue is only added when the belly band is attached to the publication by our printers.



For our full inserts specifications visit our online media pack at:

https://mediapack.schooltravelorganiser.com

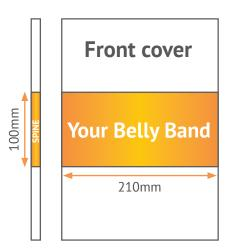


# For further specification information

Head of design & production: Gareth Davies Email: production@yandellmedia.com Tel: 01908 613323

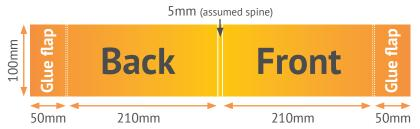
# **Belly Band Print Guidelines**

# **Bookmarked Belly Band (Glued In)**









# Printing

Please note, unless specifically organised at the time of your booking, it is your responsibility to get the Belly Band printed and supplied to our printers:

# If you are supplying your own printed artwork

Please send us the artwork for approval before sending to your printers, belly band should be trimmed to the size shown and delivered to **Buxton Press Limited** to be attached to the magazine. Please use our inserts label available <a href="here">here</a>.

Buxton Press Limited, Palace Road, Buxton SK17 6AE

## If you wish us to print the belly band for you

Quotes are available on request via our sales team. For the latest prices please call us on **01908 613323**.

#### Artwork check list

- Use size specified (unless otherwise directed)
- No crop marks required
- 3mm bleed
- 300dpi
- CMYK
- · Accepted formats: PDF/Hi-res Jpeg/tiff

# **Bookmarked Belly Band size**

Size: **530x100mm** (allowing for a 5mm spine)

Bleed: 3mm

Artwork will be displayed on the front of the magazine, with your design continuing round the back, please use the size guide to centralise any text or imagery on your design. The inner glue flap is 50mm. Please leave a 10-15mm text free margin on the trim and folds. You can also use the reverse of the belly band for advertising if you wish.

Inner glue flap: 50mm each side. Total length of Belly band = 530mm

Bookmarked Belly Bands must <u>not be</u> supplied pre-glued or with any form of adhesive strip. Spot glue is only added when the belly band is attached to the publication by our printers.

